



FWDE2-25 / FWDE2-37







FWDE2-25 Food Warmer Display Case Economy Line



FWDE2-37 Food Warmer Display Case Economy Line

STANDARD FEATURES

Economy Food Warmer Display Cases are beautifully designed yet offer the best value for the money. These units feature curved tempered glass, polished stainless steel construction and tempered glass sliding rear doors.

Thermostatically controlled for consistent temperatures to keep foods hot and fresh.

FWDE2-25 comes standard with 8 stainless steel trays and FWDE2-37 with 12 stainless steel trays.

Double shelf

Tempered glass sliding rear doors

Dry heating

- Thermostatically controlled to keep food warm and fresh
- Curved tempered glass



Skyfood Equipment LLC 175 SW 7th Street, Ste 2416 Miami, FL 33130

Toll Free: 1-800-503-7534 sales@skyfood.us

www.skyfood.us





Follow us to keep up to date with the later news and offers

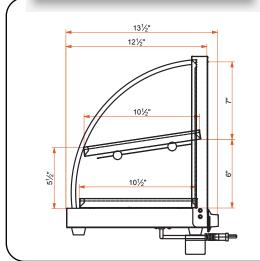


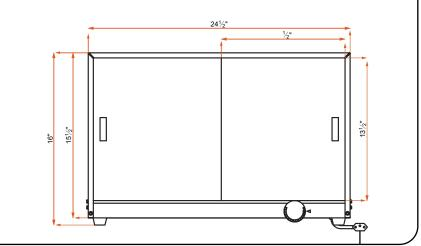
FOOD WARMER DISPLAY CASE

FWDE2-25 / FWDE2-37

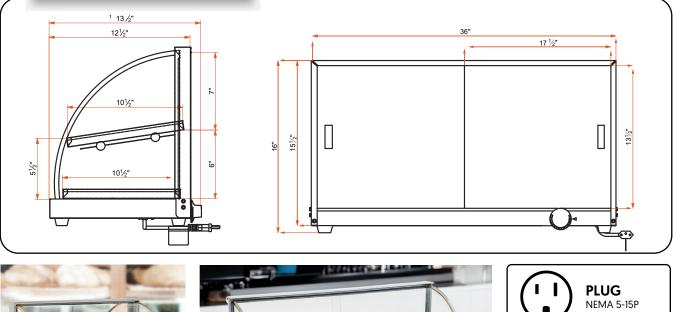


DIMENSIONS - FWDE2-25





DIMENSIONS - FWDE2-37





Item	Voltage	Power Rating	Dimensions (W x D x H)	Weight (Net x Ship)	Tray Dimensions	#of Shelves x #of Trays	Max. Temperature*	Max. Inner Temperature*
FWDE2-25	110 V	500 W	24 3/4" x 13 3/8" x 16 1/8"	27 lb x 31 lb	5½" x 12.5" x 3/4"	2 X 8	248 F	194 F
FWDE2-37	110 V	500 W	36 5/8" x 13 3/8" x 16 1/8"	36 lb x 45 lb	5½" x 12.5" x 3/4"	2 X 12	248 F	194 F



Skyfood Equipment LLC 175 SW 7th Street, Ste 2416 Miami, FL 33130 Toll Free: 1-800-503-7534 sales@skyfood.us

www.skyfood.us





Follow us to keep up to date with the later news and offers