CRB SERIES HEAVY DUTY RADIANT BROILER



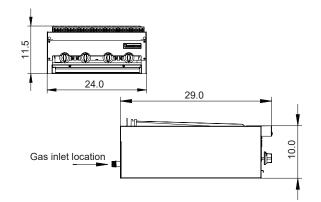
WELDED #304 STAINLESS STEEL For easy cleaning and long life

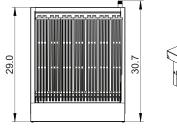
22" DEEP COOKING SURFACE Heavy Duty Grates Increased area for maximum production

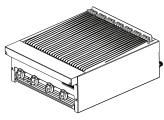
STAINLESS STEEL TUBE 25,000 BTU Burners every 6 inch

AVAILABLE OPTIONS:

- 1/2" Steel Rolling Rod Grates
- 4" Removable Stainless Steel Splash, Sides and Back
- Stainless Steel Plate Shelf
- 4" Legs Accessory
- Floor Model Accessory
- Lava rock available

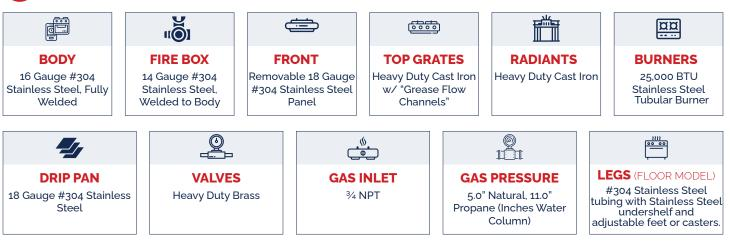






| MODEL | WIDTH | DEPTH | BTU | BURNERS | WT. (EST)* | WT. (EST)* |
|--------|-------|-------|---------|---------|------------|------------|
| CRB-12 | 12" | 29" | 50,000 | 2 | 80 | 100 |
| CRB-18 | 18" | 29" | 75,000 | 3 | 110 | 130 |
| CRB-24 | 24" | 29" | 100,000 | 4 | 140 | 165 |
| CRB-30 | 30" | 29" | 125,000 | 5 | 175 | 200 |
| CRB-36 | 36" | 29" | 150,000 | 6 | 210 | 240 |
| CRB-42 | 42" | 29" | 175,000 | 7 | 250 | 280 |
| CRB-48 | 48" | 29" | 200,000 | 8 | 290 | 325 |
| CRB-60 | 60" | 29" | 250,000 | 10 | 370 | 450 |
| CRB-72 | 72" | 29" | 300,000 | 12 | 450 | 540 |

PRODUCT SPECIFICATIONS:



NOTES:

Gas Pressure Regulator is supplied and must be installed Non-Combustible Locations Only:

- 0" Clearance sides and back
- · Specify counter or floor model
- Specify type of gas and altitude if over 2,000 feet



Connerton reserves the right, without notice, to make changes and revisions in product specifications, materials and design, which in our opinion will provide better performance, durability and efficiency.