DESIGNER LINE ROLL-IN WARMER

Model: **DL1WI**



1-Section Roll-In Warmer with 66¹/₄" Cart Capacity

DL1WI - Stainless steel front, aluminum end panels and interior DL1WI-SA - Stainless steel exterior, aluminum interior DL1WI-SS - Stainless steel exterior and interior



Options and Accessories

(upcharge and lead times may apply)		
Stainless steel case back	Correctional Facility Options	
Chrome or stainless steel shelves	One way security screws	
Rehinging of door (consult factory)	Locking hasp (lock not included)	
Custom laminates	Stainless steel mesh cover	
Half doors	Coverless hinges	
Special electrical req. (consult factory)		

Consult factory for other model configurations, options and accessories.





Project Name:		
Model Specified:		
Location:		
Item No:	Quantity:	
AIA #:	SIS #:	

Standard Model Features

HEATING SYSTEM

Self contained, performance rated "plug" heating system 90°F to 180°F temperature range Unique air flow distribution ducts

CABINET ARCHITECTURE

3" non-CFC polyurethane foam insulation
Smooth, polished chrome workflow door handle
Cam action, lift off hinges
Magnetic snap in Santoprene™ door gasket
Cylinder lock in door
Self-closing door
66 $\frac{1}{2}$ " high door opening (66 $\frac{1}{4}$ "H rack capacity*)

MODEL FEATURES

Electronic controller with digital display & hi-low alarm Cabinet upper side panels and refrigeration "plug" system can be removed and reinstalled at job site Removable stainless steel rack guides Removable stainless steel ramp Reinforced stainless steel floor * Racks not supplied

APPROVAL:

Model Specifications

DIMENSIONAL DATA 32 (906 cu l) Net Capacity (cubic feet) Width, Overall (inches) 35 ¹⁄₄ (895 mm) Depth, Overall (inches) 35 3/8 (899 mm) (including handle) Depth (inches) (less door) 32 (813 mm) Depth (inches) (door open 90°) 65 (1651 mm) Clear Door Width (inches) 27 ³/₈ (695 mm) Clear Door Height (inches) 66 ½ (1676 mm) Height, Overall (inches) 86 (2184 mm) Number of Doors 1 Rack Capacity** 1

ELECTRICAL DATA

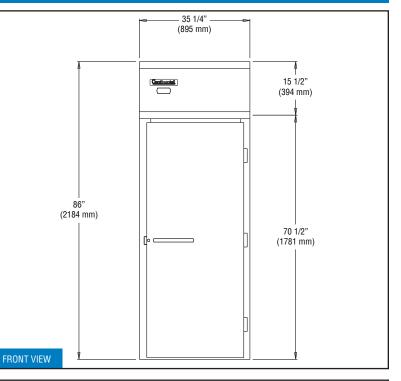
Voltage	208-230/60/1
Feed Wires (including ground)	3
Total Amps (International)	7.3 (7.3)
Total Wattage @ 208-230 volts	1500
10 ft. Cord/Plug (International)	No (No)

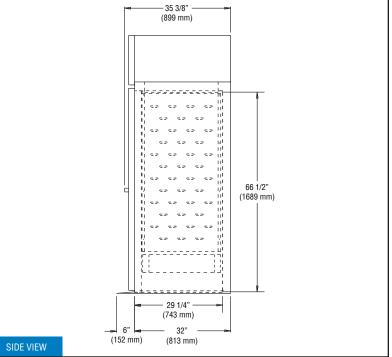
SHIPPING DATA

Height - Crated (inches)	90 (2286 mm)
Width - Crated (inches)	43 (1092 mm)
Depth - Crated (inches)	42 (1067 mm)
Volume - Crated (cubic feet)	94 (2661 cu l)
Weight Std - Crated (pounds)	360 (163 kg)
Weight SS - Crated (pounds)	420 (191 kg)

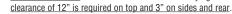
** Maximum rack size including wheels - 27"W x 29"D x 66 $1\!\!\!/4$ "H Figures in parentheses reflect metric equivalents rounded to the nearest whole unit.

Model Plan Views





IMPORTANT NOTE: If the cabinet is located directly against a wall and/or under a low ceiling, a minimum





Due to our continued efforts in developing innovative products, specifications subject to change without notice.



PROUDLY DESIGNED & ASSEMBLED IN THE U.S.A.

Toll-Free: 800-523-7138 Phone: 215-244-1400

www.continentalrefrigerator.com

Fax: 215-244-9579 539 Dunksferry Road Bensalem, PA 19020

© Copyright 2021. Continental Refrigerator. A Division of National Refrigeration & Air Conditioning Products, Inc.