Blueain by

MODEL BLIB-300S

ICE BINS

Designed to prevent water overflow and increase ventilation.







Stainless steel cabinet construction

With blue bin door and trim.
Polyethylene bin liner for sanitary storage.



Surfaces are designed for easy cleaning.

Simplifying Maintenance and Hygiene.



Designed for stacked ice machine.

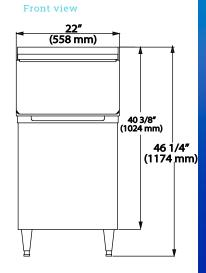
Optimizing Ice Production and Storage.

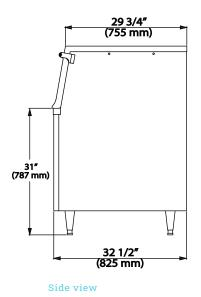


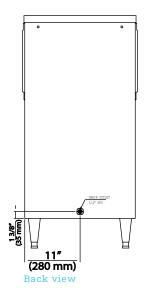
Standard Features

- Ice storage capacity of 320lbs.
- Foamed-in-place polyurethane insulation, in all bin walls and bottom, provides dependable ice storage.
- For BLIB-300S fits only BLMI-300A, BLMI-500A and BLMI-650A models.

22" (558 mm) 19 5/8" (500 mm) 25 3/8" (643 mm) 32 1/2" (825 mm)







MODEL BLIB-300S

ICE BINS



	BLMI-300A BLMI-500A (22" Width)	BLMI-500AD (30" Width)	BLMI-650A (22" Width)	BLMI-900A (30" Width)	BLMI-1400R previous (BLMI-1300R) (48" Width)
BLIB-3 (22" W	Adapter Not Needed	Combination Not Available	Adapter Not Needed	Combination Not Available	Combination Not Available
BLIB-5 (30" W	Need IMBK-8S (Enclosed in BLIB-500S for free)	Need IMBK-30R	Need IMBK-8S (Enclosed in BLIB-500S for free)	Adapter Not Needed	Combination Not Available
BLIB-8 (48" W	Need IMBK-8S + IMBK18S (Single Stack) Need IMBK-4M (Double Stack)	Combination Not Available	Need IMBK-8S + IMBK18S (Single Stack) Need IMBK-4M (Double Stack)	Need IMBK-18S	Adapter Not Needed



