KABOB SERIES HEAVY DUTY RADIANT BROILER

GRATES ARE OPTIONAL







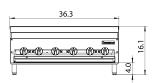


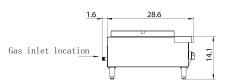
- STAINLESS STEEL TUBE
 25,000 BTU Burners every 6 inch
- 19.5" DEEP COOKING SURFACE

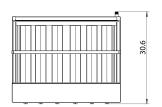
 Heavy Duty Grates Increased area for maximum production

AVAILABLE OPTIONS:

- 1/2" Steel Rolling Rod Grates
- 4" Removable Stainless Steel Splash, Sides and Back
- Stainless Steel Plate Shelf
- 4" Legs Accessory
- Floor Model Accessory
- Skewer bracket available









MODEL	WIDTH	DEPTH	вти	BURNERS	WT. (EST)*	WT. (EST)*
KABOB-12	12"	28"	50,000	2	80	100
KABOB-18	18"	28"	75,000	3	110	130
KABOB-24	24"	28"	100,000	4	140	165
KABOB-30	30"	28"	125,000	5	175	200
KABOB-36	36"	28"	150,000	6	210	240
KABOB-42	42"	28"	175,000	7	250	280
KABOB-48	48"	28"	200,000	8	290	325
KABOB-60	60"	28"	250,000	10	370	450
KABOB-72	72"	28"	300,000	12	450	540

PRODUCT SPECIFICATIONS:



BODY

16 Gauge #304 Stainless Steel, Fully Welded



FIRE BOX

14 Gauge #304 Stainless Steel, Welded to Body



FRONT

Removable 18 Gauge #304 Stainless Steel Panel



TOP GRATES

Heavy Duty Cast Iron w/ "Grease Flow Channels"



RADIANTS

Heavy Duty Cast Iron



BURNERS

25.000 BTU Stainless Steel Tubular Burner



DRIP PAN

18 Gauge #304 Stainless Steel



VALVES

Heavy Duty Brass



GAS INLET

3/4 NPT



GAS PRESSURE

5.0" Natural, 11.0" Propane (Inches Water Column)



#304 Stainless Steel tubing with Stainless Steel undershelf and adjustable feet or casters.



Gas Pressure Regulator is supplied and must be installed Non-Combustible Locations Only:

- o" Clearance sides and back
- Specify counter or floor model
- Specify type of gas and altitude if over 2,000 feet



Connerton reserves the right, without notice, to make changes and revisions in product specifications, materials and design, which in our opinion will provide better performance, durability and efficiency.