

Model:	Item #:	Date:
Project:	Qty:	Approved By:

Self-Contained Back Bar Refrigeration

Refrigeration



Standard Features

- 35" High without Top, 36" High with 1" Optional Top
- 24" Front to Back Depth (25" with Top)
- Coved corner stainless steel interior
- Heavy duty Self-Closing 24"W Doors
- Stainless steel door handles with built-in locks
- Digital thermostat
- Built-in Cool White LED Lighting (7000K)
- DynamicChill 360° Technology
- Heated mullion to minimize condensation
- Approved for NSF 7 Open Food Storage
- Pre-drilled bottom for optional legs or casters (uses 1/4-20 self tapping 1/2"L screw)
- Eco-friendly Refrigerant and Insulation
- 5-Year Compressor Warranty
- 1-Year Parts & Labor Warranty

Models

Model	Length	Doors	Weight	Amps	HP
BS 36	36"	1-Door	285 lbs.	1.7	1/5
BS60	60"	2-Door	360 lbs.	2.2	1/4
BS84	84"	3-Door	480 lbs.	2.7	1/3
BS108	108"	4-Door	525 lbs.	2.8	1/3

Case Capacity

Model	BS36 (36")	BS60 (60")	BS84 (84")	BS108 (108")
Long Neck Bottles	7.5	15.5	24	30
12 oz Cans	10	20	34	40
Wine Bottles (ea)	72	162	248	288

DUAL ZONE TEMPERATURE CONTROL*

Model	Description
RB-STAT	Red Wine, 60°F-65°F and Beer, 30°F-40°F
RW-STAT	Red Wine, 60°F-65°F and White Wine, 50°F-55°F

^{*}Only available on 60", 84" and 108" units







This equipment is intended for the storage and display of non-potentially hazardous bottle or canned products only.

This equipment is intended for use in an area where the ambient temperature typically does not exceed 75 °F.

Specifications

- 115 V, 1 Phase, 60 Hz
- Furnished with 8'-0" plug-in cord, which exits left or right rear of cooler
- NEMA 5-15P plug configuration
- Dedicated 15 amp circuit recommended **Electrical**
 - 1 Door Units (36"): 1.7 amps, 1/5 HP
 - 2 Door Units (60"): 2.2 amps, 1/4 HP
 - 3 Door Units (84"): 2.7 amps, 1/3 HP
 - 4 Door Units (108"): 2.8 amps, 1/3 HP

Refrigeration ■ 30°F - 40°F operating range

Plumbing

Insulation

Interior

Exterior

Doors

Digital thermostat on front grille

R290 Hydrocarbon Refrigerant

No drain required

Condensate evaporator pan included

2" thick foamed-in-place polyurethane 20 gauge stainless steel walls with coved

corners

NSF epoxy coated durable shelves - one bottom and two adjustable shelves per door

Sides: 20 gauge stainless steel

• Front: 20 gauge stainless steel

Back: 20 gauge galvanized steel

 Top: 20 gauge galvanized steel with option of 1" stainless steel top

 Self-closing 24"W doors available in black vinyl, stainless steel, glass with black vinyl, or glass with stainless steel

■ 19-3/4"W x 29-11/16"H door opening

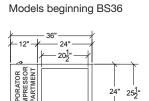


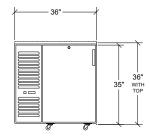
Model:	Item #:	Date:

Self-Contained Back Bar Refrigeration

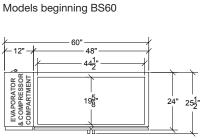
Refrigeration

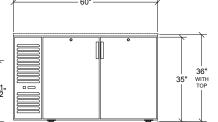
One Door (36")





Two Door (60")

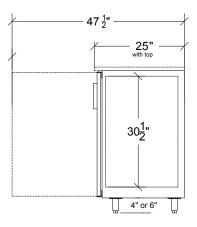




Standard Door Side View

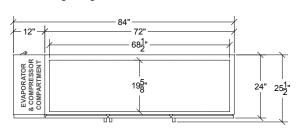
Applies to all Models

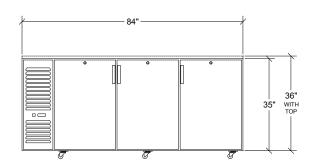
Approved By:



Three Door (84")

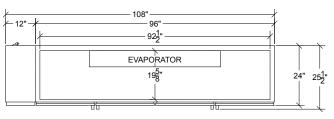
Models beginning BS84

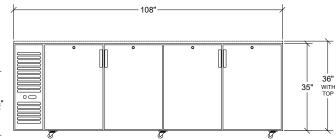




Four Door (108")

Models beginning BS108





Note: Optional casters raise height 1" higher than wheel size

Note: Optional 4" or 6" legs available