HSM Series

Heated Shelf Merchandiser

HSM-24/3S/T & HSM-24/5S/T UL

Featuring exclusive Halo Heat® technology, Alto-Shaam heated shelf merchandisers provide precise, top and bottom heat for the highest quality prepared food— and longer hold times.

Hold a variety of grab-and-go products, including rotisserie chickens, pizza, sandwiches, and more. Drive foodservice profits with hot, ready-to-eat meals. Convenient, fresh meals are displayed in an aesthetically pleasing, customizable merchandiser.

Experience better quality food with gentle, even and precise Halo Heat* fanless technology to keep food from drying out.

Flexibility to control individual shelf temperatures allows you to hold a variety of products at the proper temperature.

Boost impulse sales with LED-lighted shelves, customized branding, backlit interchangeable graphics, pricing rails and window sides.

Simple operation and easy cleaning keeps delis and graband-go areas operating smoothly.

Easy-to-load shelves – pass-through option available for added convenience.

Made in the USA with a commitment to quality. Alto-Shaam is ISO 9001:2015-certified.

Standard Features

- Adjustable thermostat per shelf with a heat-on indicator light
- Latched access panel on the front of the merchandiser
- Four casters for floor models
- Four adjustable feet for countertop model



1Q HSM-24/3S/T

Three [3] 20-7/8" [530mm] width shelves, Fifteen [15] sandwiches or Six [6] chicken boats with dome cover per shelf.

70 HSM-24/5S/T:

Five (5) 20-7/8" (530mm) width shelves, Fifteen (15) sandwiches or Six (6) chicken boats with dome cover per shelf.



HSM-24/3S/T: 48 lb (21 kg) 16 lb (7 kg) per shelf **HSM-24/5S/T:** 80 lb (35 kg) 16 lb (7 kg) per shelf











HSM-24/5S/T

HSM-24/3S/T

Configurations (select one)

Model

☐ HSM-24/3S/T ☐ HSM-24/5S/T

Electrical

☐ 120V, 1PH [HSM-24/3S/T only]

□ 208-240V, 1PH

Door Options

☐ None (reach-in models only)

☐ Rear slide (pass-through models only)

☐ Rear swing (pass-through models only)

☐ Front swing (reach-in and pass-through models)

Legs or Casters (floor standing)

☐ 4-6" (102-153mm) adjustable legs (5025454)

□ 3" (76mm) casters (Standard)

Legs or Display Base (countertop)

☐ 4-6" (102-153mm) adjustable legs: (Standard) (5026182)

☐ HSM-24/3S-CT Display Base, with casters (5026172)

☐ HSM-24/3S-CT Display Base, with legs (5026180)

Accessories (select all that apply)

qty

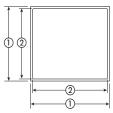
Note: Unit ships without graphics unless selected

- ☐ Signage panel, POP Display
- ☐ Signage panel, shelf Rotisserie Chicken
- ☐ Signage panel, shelf Hot Sandwiches
- ☐ Signage panel, shelf Barbecue Ribs
- ☐ Signage panel, shelf Hot & Tasty
- ☐ Signage panel, shelf Grab & Go☐ Signage panel, shelf Hot & Fresh
- ☐ Shelf insert for magnetic signage panels, HSM-24/5S [1027304]. Magnetic signage panels to be provided by customer.

HSM Series

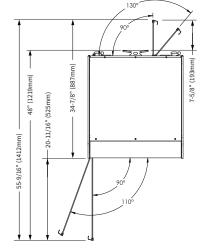
HSM-24/5S/T

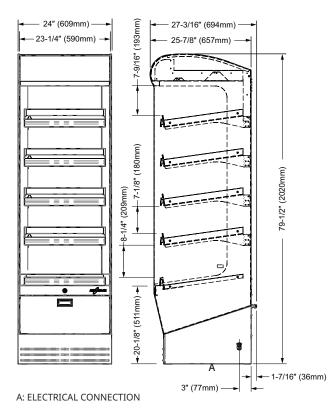





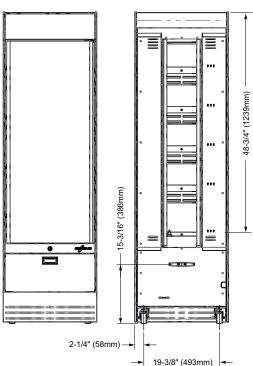
Shelf Dimensions (W x D)

- 1 = Overall 2 = Heated Surface
- (1) 20-7/8" x 20-5/8" (528mm x 523mm)
- ② 19-7/8" x 19-5/8" (503mm x 498mm)









Model Exterior (H x W x D)

Net Weight 79-1/2" x 24" x 27-3/16" [2020mm x 609mm x 694mm] 406 lb (184 kg)

Ship Dimensions (L x W x H)*

Ship Weight* 550 lb (249 kg)

HSM-24/5S/T 36" x 36" x 89" (914mm x 914mm x 2261mm)

*Domestic ground shipping information.

HSM-24/5S/T IEC Breaker (A) kW **Plug Configuration Options** Ph Hz Awg Α 208-240V 208 50/60 10 10.4 15 2.16 9' Cord NEMA 6-15P 240 50/60 10 11.9 15 2.86



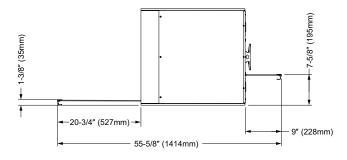
HSM-24/5S/T

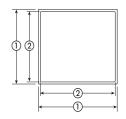
Electrical connections must meet all applicable federal, state, and local codes. Dedicated circuit required.

HSM Series

HSM-24/3S/T



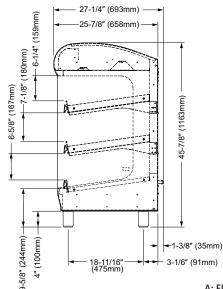


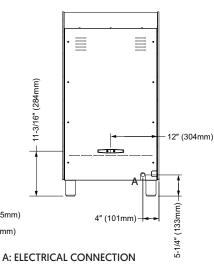


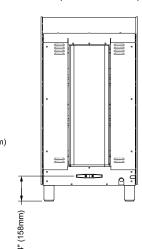
Shelf Dimensions (W x D)

- 1 = Overall 2 = Heated Surface
- (1) 20-7/8" x 20-5/8" (528mm x 523mm)
- 2 19-7/8" x 19-5/8" (503mm x 498mm)









Model

Exterior (H x W x D)

HSM-24/3S/T 45-7/8 x 24" x 27-1/4" [1163mm x 609mm x 693mm]

Ship Dimensions (L x W x H)*

36" x 36" x 65" (914mm x 914mm x 1651mm) HSM-24/3S/T *Domestic ground shipping information. Contact factory for export weight and dimensions. Net Weight

250 lb (113 kg)

Ship Weight*

300 lb (136 kg)



Rear: 4" (102mm)

Recommended: 18" (457mm) for service access. Charges associated with inadequate service access are not covered under warranty.



CHECK FIRST

• Merchandiser must not be installed in any area where it may be affected by steam, grease, dripping water, high temperatures, or any other severely adverse conditions.

• Merchandiser must be installed level.



HSM-24/3S/T	V	Ph	Hz	Awg	IEC	Α	Breaker (A)	kW	Plug Configuration Options
120V	120	1	60	12	_	7.1	18	1.7	6' Cord NEMA 5-20P
208-240V	208	1	50/60	12	_	6.23	9	1.3	
	240	1	50/60	12	_	7.15	9	1.7	6' Cord NEMA 6-15P

Electrical connections must meet all applicable federal, state, and local codes. Dedicated circuit required.

CONTACT US

W164 N9221 Water Street | Menomonee Falls, Wisconsin 53051 | U.S.A. Phone: 262.251.3800 | 800.558.8744 U.S.A./Canada | Fax: 262.251.7067 | alto-shaam.com