

# **FOUR STATION WALL MOUNTED SQUARE CORNER SERVICE SINK** WITH TUBULAR SUPPORTS

## **KNEE OPERATED**



8 1/2" high backsplash.

8" sink bowl depth.

Two stainless steel "Z" brackets.

One K-6 3 1/2" rear basket drain.

Two tubular stainless steel support brackets that allow full clearance underneath.

Knee Operated: Includes four 7-PS-32 knee valves and four K-121 spouts.

#### **CONSTRUCTION:**

All TIG welded.

Welded areas blended to match adjacent surfaces and to a satin finish.

Die formed tubular wall brackets.

#### **MATERIAL:**



**Knee Valves** Included On All "KV" Models

ltem #:	Qty #:	
Model #:		
Project #:		



All 16 gauge type "304" stainless steel.

1 5/8" tubular "304" stainless steel wall brackets.

Stainless steel gussets.

#### **MECHANICAL:**

Single faucet hole punch at each station.

		# of	# of		Cu.
Model #	Length	Spouts	Wall Supports	Wt.	Ft.
19-18-80KV	80"	4	2	142 lbs.	28





Ships UPS

Standard Faucets conform to NSF 61 Standard 9 and compliance to AB 1953 Standards.

MARNING: Equipment that include faucets on this page may contain a chemical known to the State of California to cause cancer, birth defects or other reproductive harm.



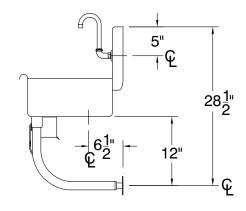
Customer Service Available To Assist You 1-800-645-3166 8:30 am - 7:00 pm E.S.T.

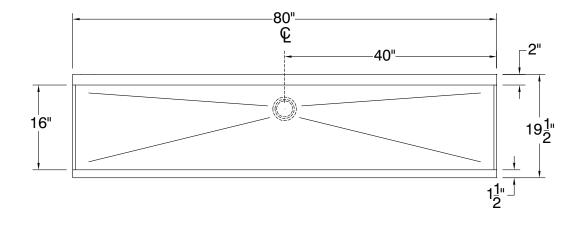
For Orders & Customer Service:

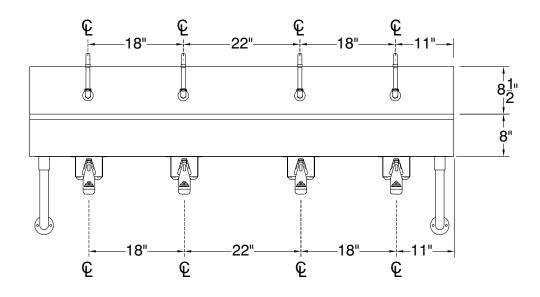
Email: customer@advancetabco.com or Fax: 631-242-6900

For Smart Fabrication™ Quotes: Email: smartfab@advancetabco.com or Fax: 631-586-2933 TOL ± .500" ALL DIMENSIONS ARE TYPICAL

### 19-18-80KV







142 lbs.

