

### STAINLESS STEEL

### **WALL FLASHING**

MODEL # WF20



| ltem #:    | Qty #: |
|------------|--------|
| Model #: _ |        |
| Project #: |        |

#### **FEATURES:**

Stainless steel sheet, per square foot.

Type 304 Stainless Steel

Polished to a Commercial Grade #3 Finish

#### **MATERIAL:**

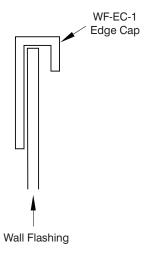
20 Gauge Stainless Steel

| MODEL # | Gauge |
|---------|-------|
| WF20    | 20    |

## WALL FLASHING OPTIONS

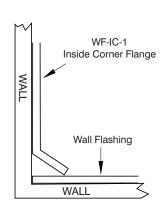
# WF-EC-1 Edge Cap

Wall Flashing Edge Cap up to 10 ft. tall. (For heights over 10 ft., consult factory). Typical use would be one piece for each exposed edge. Must be ordered with Advance Tabco WF series wall flashing (not sold separately).



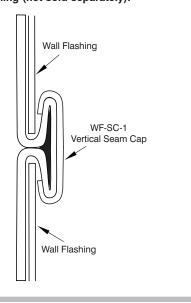
# WF-IC-1 Inside Corner Flange

Wall Flashing Inside Corner Flange, up to 10 feet tall (For heights over 10 feet consult factory). **NOTE:** Flange formed along vertical edge of wall flashing panel. Typical use would be one piece for each inside corner. **Must be ordered with Advance Tabco WF series wall flashing (not sold separately).** 



## WF-SC-1 Vertical Seam Cap

Wall Flashing Seam Cap, up to 10 feet tall (For heights over 10 feet consult factory). Note that there will be a seam in the wall flashing every 48 inches & one strip per seam is required. Must be ordered with Advance Tabco WF series wall flashing (not sold separately).





### Customer Service Available To Assist You 1-800-645-3166 8:30 am - 7:00 pm E.S.T.

For Orders & Customer Service:

Email: customer@advancetabco.com or Fax: 631-242-6900

For Smart Fabrication™ Quotes:

Email: smartfab@advancetabco.com or Fax: 631-586-2933